# Thriving Together: Let's unpack the state of the transatlantic relationship



amchameu.eu

Thibaut L'Ortye

27 November 2024

## On the agenda

01

Two tales of the transatlantic relationship 02

Five facts to understand the EU-US economy 03

The link with Luxembourg 04

What's next?





#### Our aim

#### Ensure a growth-oriented business and investment climate in the EU

Who we are

What we want

#### What we stand for

American companies committed to and invested in Europe



titi 🔿 titi

To maintain and strengthen the transatlantic relationship

To build a stronger and **more united EU** 



#### A strong AmChams in Europe network









## On the agenda

01

Two tales of the transatlantic relationship 02

Five facts to understand the EU-US economy **03** The link with

Luxembourg

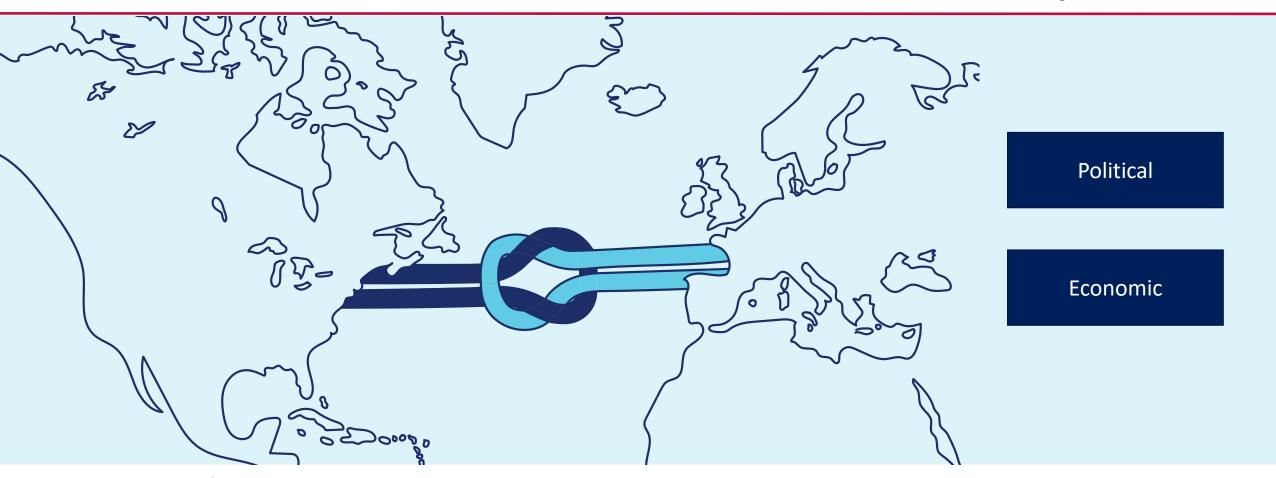
04

What's next?





#### Two tales of the transatlantic relationship





## Transatlatic Economy highlights

Watch the video <u>here</u>.



## On the agenda

01

Two tales of the transatlantic relationship 02

Five facts to understand the EU-US economy **03** The link with

Luxembourg

04

What's next?







amchameu.eu/transatlantic





#### U.S. Chamber of Commerce

#### Thanks to the supporting partners

















### Five facts about the EU-US economy


- 1. The EU and the US are each other's geoeconomic base
- 2. Don't look at trade alone: investment drives the relationship
- 3. The transatlantic energy landscape is changing
- 4. Strategic dependencies call for derisking
- 5. EU trade relations with China are overplayed



#### 1. EU and US are each other's geoeconomic base

- Each other's most important commercial partner
- 16 million jobs
- Two-thirds of global foreign direct investment stock
- Half of total global personal consumption
- Close to one-third of world GDP in terms of purchasing power



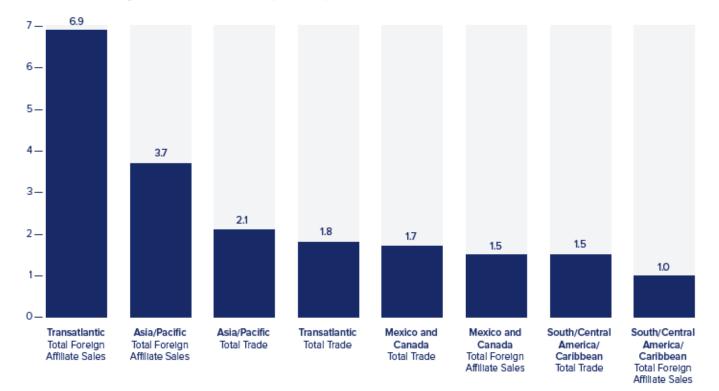








#### Table 2. America's Major Commercial Arteries (\$Trillions)



Foreign Affiliate Sales: Author's estimates for 2022. Total Trade: Data for goods & services, 2022. South/Central America and Caribbean includes



Source: Bureau of Economic Analysis.

#### Table 5. Foreign Direct Investment Outflows to the BRICS vs. Europe (\$Billions)



 Total stock of US FDI in Europe is 4x more than US investment in the Asia-Pacific

 New US FDI in Europe: 6x US FDI in BRICs 20x US FDI in China

\*Europe does not include flows to Russia. Source: Bureau of Economic Analysis. Data as of January 2024.



amchameu.eu

(2023)

#### 3. The transatlantic energy landscape is changing

#### Table 1. U.S. LNG Export Destinations (Bcfd)



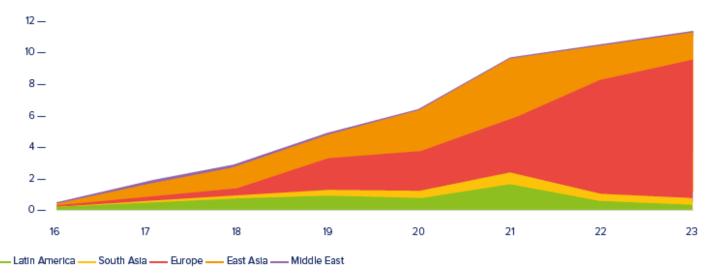
U.S. as critical energy supplier to Europe



New policy initiatives to accelerate green transition and boost competitiveness



Substantial opportunities in clean technology for private sector



Bcfd: billion cubic feet per day. Sources: U.S. Department of Energy; Jeremy Goh, Kent Bayazitogiu, Ajey Chandra, "Another 9 bcfd of US LNG export capacity required by 2035," Oil & Gas Journal, August 7, 2023.



# 4. Strategic dependencies call for derisking

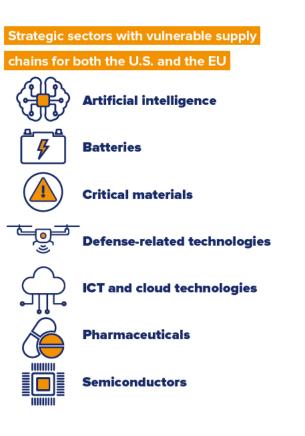


Table 2. EU and U.S. Mutual Dependencies on China and the Rest of the World: Examples by Sector

	Health	Critical Materials	Renewables	Digital/ICT
U.S./EU Dependencies on China	APIs; Covid-19 related goods (face masks, gloves)	Tungstates, ferro- alloys, etc.	Permanent magnets	Laptops, cell phones, radio-broadcast receivers
U.S./EU Dependencies on Rest of the World	APIs; Covid-19 related goods (face masks, gloves)	Various	Permanent magnets Type electric accumulators	Laptops, cell phones, radio-broadcast receivers

Source: European Commission; United States Government; Zhang.



#### 5. EU trade relations with China are overplayed

- EU-US goods and services trade (\$1.61 trillion) in 2022
  - 34% higher than EU-China trade (\$1.06 trillion )
  - 53% higher than US-China trade (\$758.42 billion)
- EU services trade with the US of \$704 billion in 2022 was 4.6 times larger than EU-China services trade of \$154billion.
- 48/50 US states export more to Europe than China



## On the agenda

01

Two tales of the transatlantic relationship 02

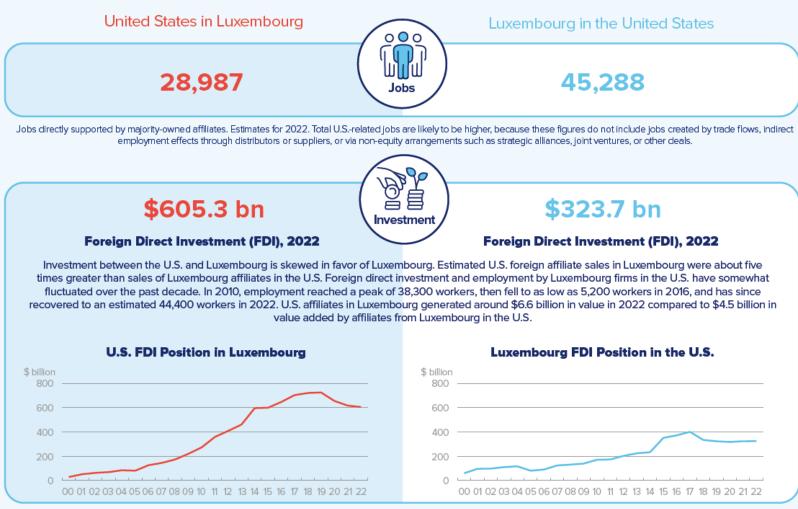
Five facts to understand the EU-US economy 03

The link with Luxembourg 04

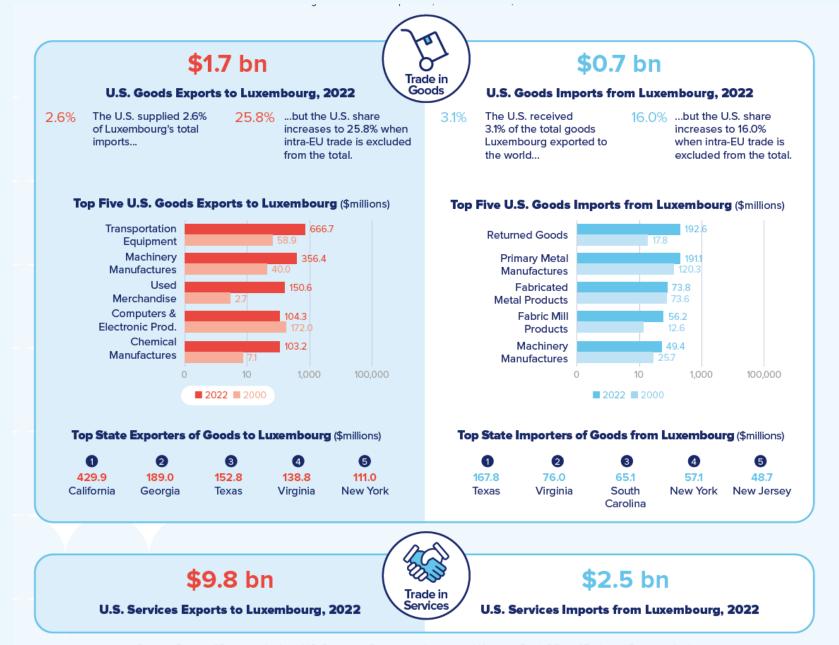
What's next?



#### **Bilateral trade and investment**



Foreign direct investment position, historic-cost basis, 2000-2021.



Sources: Bureau of Economic Analysis; U.S. Commerce Department; International Monetary Fund; Office of Trade and Economic Analysis.





## On the agenda

01

Two tales of the transatlantic relationship 02

Five facts to understand the EU-US economy **03** The link with Luxembourg

04

What's next?







# Thanks!

Thibaut L'Ortye TLO@amchameu.eu

